PRODUCT USE

INSTALLATION GUIDE

CH-106 **ADVANCED** 

TECH SPECS

100 mm gas lift system 350 mm nylon base arms Materials: PU, PVC Backrest width: 57 cm Armrest height: 33cm Seat width: 53 cm Backrest height: 85 cm Seat depth: 50 cm Seat adjustable height: 44 - 54 cm Chair height: 125 - 135 cm Maximum load: 150 kg N.W.: 16.5 kg

**GAMING CHAIR** 

INSTALLATION GUIDE

## PRODUCT PRESENTATION

FEATURES

- Stable and sturdy nylon base; pu caster wheels - Butterfly adjusting mechanism; 360 degree rotation - Full backwards backrest swivel for a flat position









QUICK INSTALLATION GUIDE

## SAFETY NOTES

- Keep the equipment dry. Keep away from precipitation, humidity, all types of liquids and condensation.

- Do not use the product with wet hands.
- Do not use or store the equipment in dusty or dirty areas.

Do not store the equipment under high-temperature or low-temperature conditions (this may damage it).

 Do not drop, knock or shake the equipment (use may result in breakage).

INSTALLATION GUIDE

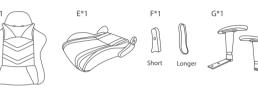
## INSTALLATION

- Please read the following steps carefully





Chair Parts









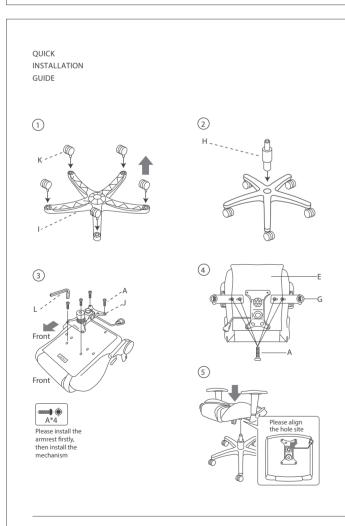




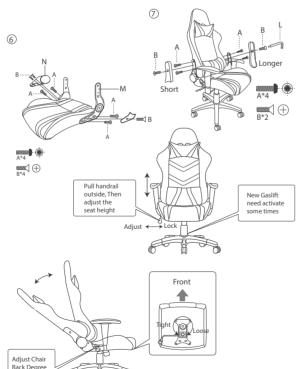
www.marvo-tech.com

www.marvo-tech.com

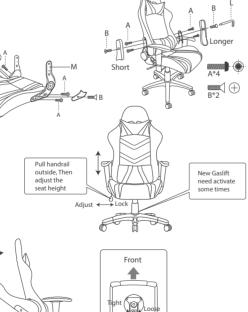
MARVO



INSTALLATION GUIDE



QUICK INSTALLATION GUIDE



GENERAL INFORMATION

 $\label{thm:conditional} Unauthorized\ repairs\ or\ disassembly\ of\ the\ product\ will\ void\ the\ warranty$ and may cause its damage.

- This product is safe and complies to EU requirements.
- This product is manufactured conforming with the European RoHS standard. This standard was introduced to reduce the amount of electrical and electronic waste emitted into the atmosphere.

- Using the WEEE symbol (the crossed-out bin) indicates that the electrical and electronic equipment inside the package can be recycled. When recycling waste properly, you protect the environment and people health. Segregated household waste collection, aids recycle materials and components used for the production of this device. For detailed information about recycling, please contact your retailer or a local authority. \\

QUICK INSTALLATION GUIDE

Warranty Card

Product Model:	
Product Serial No:	
Date of Purchase :	
Customer Name :	
TEL:	
Address:	
Distributes Name :	

Warranty Card is the important certificate for after-sale service of Marvo products, please keep it safe.

www.marvo-tech.com



BORN FOR GAMING